

WICKER PARK™ Self-Rimming

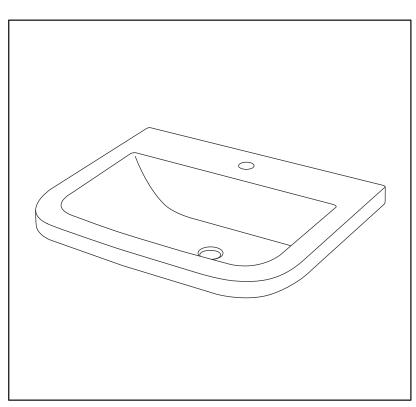
VITREOUS CHINA

Features:

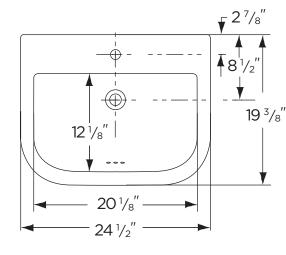
- Contemporary Design
- Concealed Front Overflow
- 24 $\frac{1}{2}$ " x 19 $\frac{3}{8}$ " Lavatory
- 20 ½" x 12 ½" Bowl
- 1 Hole (12-882)
- 8" Centers (12-889)
- Available in White

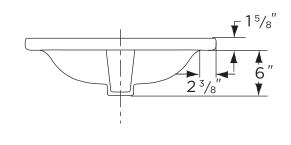
Dimensions:

Height	7 5/8"
Width	24 1/2"
Depth	19 3/8"
Shipping Weight	30 lbs



Specifications: Lavatory—#12-882 Shown Drain and anchoring kit not included





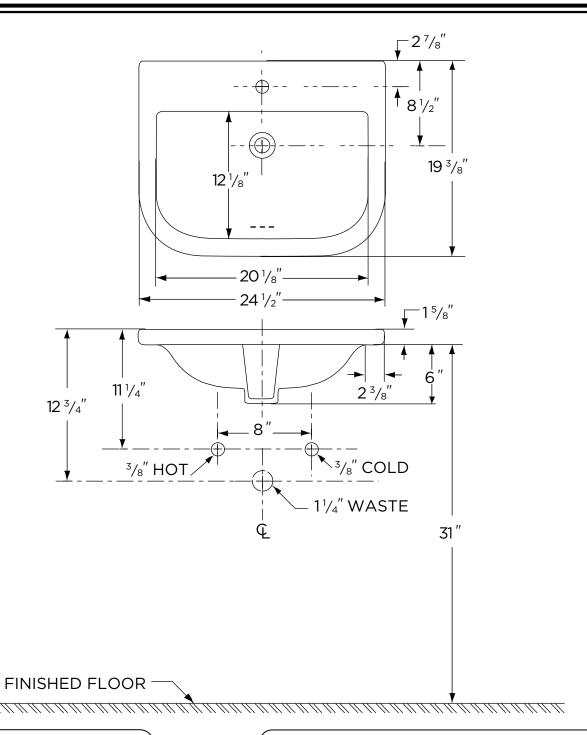
(F)



www.gerberonline.com

Job Name	
Date	
Model Specified	
Quantity	
Customer	
Contractor	
Architect/engineer	





NOTES:

All dimensions are in inches.

Illustrations may not be drawn to scale.

IMPORTANT:

Dimensions of fixtures are nominal and may vary within the range of tolerances established by ASME Standard A 112.19.2.

LAVATORY 07/09 VITREOUS CHINA