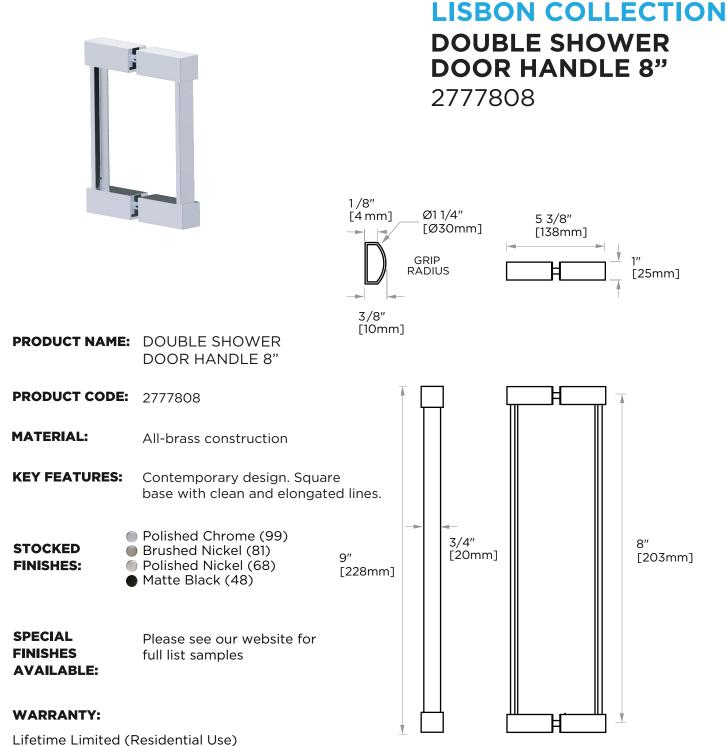
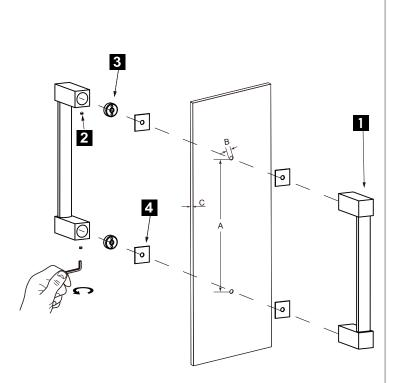


## PRODUCT SPECIFICATION SHEET



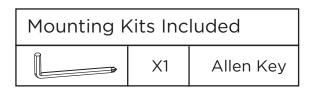
One Year (Commercial Use)



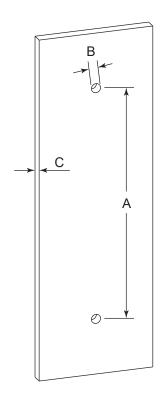


## HANDLES INFO

Components Included			
1	Handle	X1	
2	Set Screw M6 X2		
3	Fixing Bracket X2		
4	Rubber Gasket X4		







## **GLASS INFO**

	Glass Hole C-C Distance	
A	8"/203mm	8"Shower Door Handle
	12"/305mm	12"Shower Door Handle
	18"/457mm	18"Shower Door Handle
	24"/610mm	24"Shower Door Handle
	36"/914mm	36"Shower Door Handle
В	1/2" (12mm)	Glass Hole Diameter
С	6-12mm	Glass Thickness

\* Can be used with extension kit for thicker doors

NOTE: Dimensions and specifications are subject to change without notice.