

# VM24H1D21F Cartesian™ - Specification Sheet

### **Features**


- Modular Vanity Build arrays both stacked and ganged
- Mates to both H1D21 (7.5" high) & H2D21 (15" high) Series
- Handleless ergonomic continuous drawer
- Includes 4 glass organizing bins

### Construction

- All aluminum and glass construction designed for disassembly and recycle, aluminum structural frame and drawer sides, glass drawer fronts, and safety backed glass drawer bottom
- Heavy duty, full extension, soft close drawers slides
- Constructed for wall hanging loads with stone tops
- Glass fronts and optional side kits are replaceable
- Includes installation hardware using secure structural bolts
- Glass side kits sold separately

## Codes/Standards Applicable

- Night Light Option is ETL certified to:
  - UL 2108
  - CSA Standard C22.2 No. 12



Two H2 - 15" (381 mm) Cartesian vanities stacked Total height 30" (762 mm)

### **Dimensions**

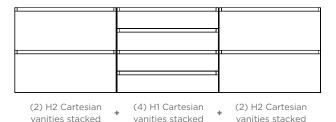
Height: 7-1/2" (191 mm)

Width: 24-1/8" (613 mm) - with side kits installed

Depth: 21-3/4" (552 mm)

# Options

- Choice of front Tip out, split plumbing drawer, or full width drawer
- Integrated LED night light (L) Light bar built into top frame provides drawer illumination
- Glass finish options: Mirror, patterned glass, and back painted glass - gloss or matte
- $\bullet$  Other widths available 12" (308 mm) / 30" (765 mm) / 36" (918 mm)
- 15" (381 mm) drawer height available H2
- Larger depth available 18-3/4" (476 mm) D18



Model Number Key							
Vanity	Cartesian	Width	Height	Depth	Drawer Style	Glass Finish	Light
V	M	24"	H1 = 7-1/2"	D21 = 21-3/4"	F = Full Drawer	10 = Mirror 11 = Tinted Gray Mirror 12 = Satin Bronze 19 = Satin White 20 = Black 21 = White 22 = Beach 23 = Ocean 24 = Smoke Screen 25 = Silver Screen	N = Base L = Night Light
						26 = Matte White 27 = Matte Gray 28 = Matte Black	

### **Electrical System**

Night light option - 12VDC plug-in transformer
Locate wall outlet as per installation instructions 209-1231

### **Optional Accessories**

- Robern Engineered Stone Tops and porcelain sink available
- · Assorted glass bins:
  - Divided storage (GLASSBIN6.38)
- Small (GLASSBIN3.25)
- Medium (GLASSBIN5.25)
- Large (GLASSBIN8.5)
- Hair Styling Organizer (VAHAIRORG)

# (572 mm)

22-1/2"

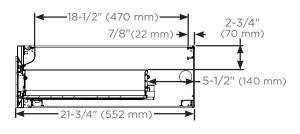
Top view for plumbing and sink clearance

# **Modularity Accessories**

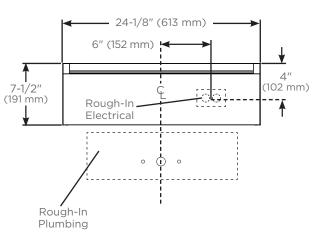
Available in 4 heights (based on final configuration)

- Side kits (Single):
  - 7-1/2" (VM1SKH1D21##)
  - 22-1/2" (VM1SKH3D21##)
- Side kits (Pair):
  - 7-1/2" (VM2SKH1D21##)
  - 22-1/2" (VM2SKH3D21##)
- · Ganging kits:
  - 7-1/2" (VMGKITH1)
  - •22-1/2" (VMGKITH3)
- Alcove finishing kits:
  - 7-1/2" (VMAKITH1)
  - 22-1/2" (VMAKITH3)

- 15" (VM1SKH2D21##)
- 30" (VM1SKH4D21##)
- 15" (VM2SKH2D21##)30" (VM2SKH4D21##)
- .
- 15" (VMGKITH2)30" (VMGKITH4)
- 15" (VMAKITH2)
- 30" (VMAKITH4)



Side views for plumbing and sink clearance with door front



Front view with side kits

# **Installation Notes**

Install this product according to the installation guide 209-1231.

- The Robern Engineered Stone Tops and porcelain sinks are recommended for this vanity.
- · Special site preparation is required. Wall bracing and Robern supplied hardware are recommended.
- If a sink will be installed, the plumbing must be roughed into the plumbing cutout area of the vanity. Refer to the sink rough-in and the vanity rough-in for proper placement. The water supply and drain lines must be installed before installing the vanity.

