# 48" CLASSIC SIDE-BY-SIDE REFRIGERATOR/FREEZER WITH DISPENSER - PANEL READY

SUB#ZERO

#### BI-48SD/O

#### **FEATURES**

Monitor and control remotely with Wi-Fi connectivity

Accepts custom panels for an integrated look within cabinetry or stainless-steel accessory panels and handles to match other Sub-Zero, Wolf, and Cove products

Preserves refrigerated foods with cool, moist air and frozen foods with frigid, dry air

Fight spoilage and odors with a NASA-inspired air purification system

Locks in cold air to ensure freshness with magnetic door seals

Keeps produce fresher with high-humidity, sealed crisper and deli drawers

Controls temperature within one degree of setpoint

Filters water and ice, removing contaminants, chlorine taste, and odor

Delivers fresh, filtered water through an external dispenser designed to blend in with the look of the door panel

Yields ice automatically and "max ice" for additional production

Ensures excellent visibility with bright lights

Refer to freshness cards for tips on food preservation, use, and care

# ACCESSORIES

48" Stainless Steel Kickplate

90° Door Stop

Air Purification Cartridge

Custom Front Panel Mounting Kit

Custom Side Panel Mounting Kit

Egg Container

Extended Framed Handle Kit

Framed Handle Kit

Framed Louvered Grille Insert

Framed Stainless Steel Front Panels

Framed White Front Panels

Grille Frame - 83"

Grille Frame - 88"

Louvered Grille - 83"

Louvered Grille - 88"

Partial Framed Kit

Pro Louvered Flush Inset Grille - 84"

Stainless Steel Flush Inset Freezer Door Panel with Pro Handle

Stainless Steel Flush Inset Freezer Door Panel with Tubular Handle

Stainless Steel Flush Inset Grille Panel

Stainless Steel Flush Inset Refrigerator Door Panel with Pro Handle





## **PRODUCT DETAILS**

#### REFRIGERATOR

- · 1 adjustable dairy compartment
- · 1 high-humidity crisper drawer with adjustable dividers
- · 2 refrigerator storage drawers with adjustable dividers
- 5 glass refrigerator shelves (4 adjustable; 1 stationary)
- 5 refrigerator door bins (3 adjustable; 2 stationary)
- · LED refrigerator and freezer lights

#### FREEZER

- · 3 freezer storage drawers
- 4 wire freezer shelves (3 adjustable; 1 stationary)
- · 5 adjustable freezer door bins

Stainless Steel Flush Inset Refrigerator Door Panel with Tubular Handle

Stainless Steel Side Panel

Water Filter

Water Filter By-Pass Plug

White Side Panel

Accessories are available through an authorized dealer. For local dealer information, visit <u>subzero-wolf.com/locator</u>.

Specifications are subject to change without notice. This information was generated on February 11, 2021. Verify specifications prior to finalizing your cabinetry/enclosures.

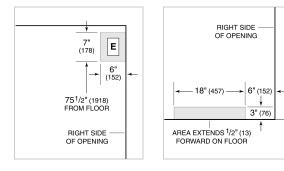
# SUB\*ZERO

# **PRODUCT SPECIFICATIONS**

| Model                 | BI-48SD/O   |
|-----------------------|---|
| Dimensions            | 48"W x 84"H x 24"D                                    |
| Door Clearance        | 30"   |
| Weight                | 656 lbs   |
| Refrigerator Capacity | 18.8 cu. ft.  |
| Freezer Capacity      | 9.6 cu. ft.   |
| Electrical Supply     | 115 VAC, 60 Hz  |
| Electrical Service    | 15 amp dedicated circuit                              |
| Plumbing Supply       | 1/4" OD copper, braided stainless steel or PEX tubing |
| Plumbing Pressure     | 35–120 psi  |
| Receptacle            | 3-prong grounding-type                                |

### **ELECTRICAL**

PLUMBING



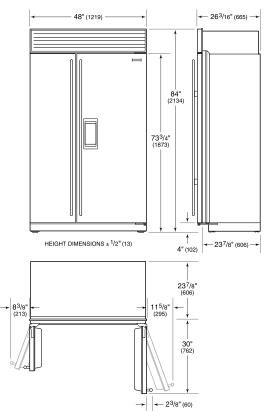
NOTE: Dimensions in parenthesis are in millimeters unless otherwise specified

# **INTERIOR VIEW**

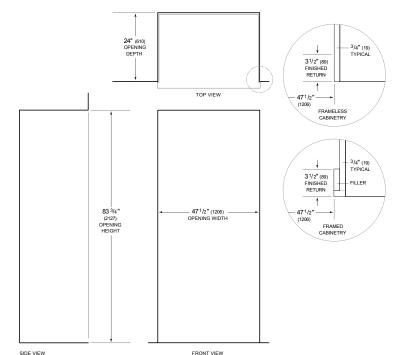


This illustration is intended for interior reference only and may not represent the exterior of the model being specified.

# DIMENSIONS



# STANDARD INSTALLATION



NOTE: 3<sup>1</sup>/2" (89) finished returns will be visible and should be finished to match cabinetry Shaded line represents profile of unit.