#### **BW-30/S**

#### **FEATURES**

Offers any-occasion-146-bottle capacity

Store reds and whites in separate temperature zones that keep wines at proper serving temperatures, within one degree of setpoint

Maintains constant, moderate humidity with dual evaporators so corks do not dry out

Shields wine from aging with UV-resistant glass door

Select the wine you want without agitating others with textured rollerglide shelves that do not vibrate

Locks in cold air to ensure freshness with magnetic door seals

Locate your favorite bottles easily with LED lighting

Organize your collection with our inventory tile system

Connects to your home security system

## ACCESSORIES

#### 90° Door Stop

Bulk Storage Drawer

Cherrywood Humidor

**Dessert Wine Rack** 

Dual Installation Kit

Lock Kit

Stainless Steel Kickplate - Left Hinge

Stainless Steel Kickplate - Right Hinge

Stainless Steel Pro Louvered Grille - 83"

Stainless Steel Pro Louvered Grille - 88"

Stainless Steel Side Panel

White Side Panel

Wine Inventory Tiles

Wine Inventory Tiles - Writable

Dual Installation Kit with Dual Wide Grille

Accessories are available through an authorized dealer. For local dealer information, visit <u>subzero-wolf.com/locator</u>.



PRO



# SUB\*ZERO

3/4" (19) TYPICAL

. 3/4" (19) TYPICAL

3<sup>1</sup>/2" (89) FINISHED RETURN

3<sup>1</sup>/2" (89) FINISHED RETURN

t

29<sup>1</sup>/2" (749) FRAMELESS

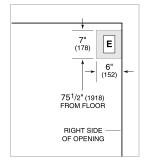
FRAMED CABINETRY

29<sup>1/2</sup>" (749)

# **PRODUCT SPECIFICATIONS**

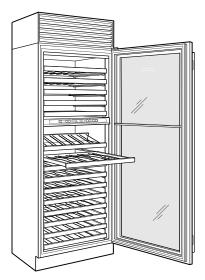
Model	BW-30/S
Dimensions	30"W x 84"H x 24"D
Door Clearance	31 3/4"
Weight	445 lbs
Electrical Supply	115 VAC, 60 Hz
Electrical Service	15 amp dedicated circuit
Wine Storage Capacity	146 Bottles

# ELECTRICAL



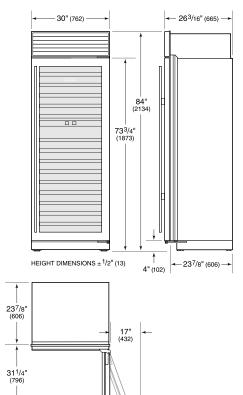
NOTE: Dimensions in parenthesis are in millimeters unless otherwise specified

# **INTERIOR VIEW**



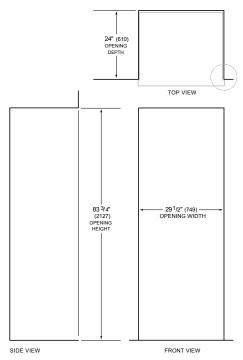
This illustration is intended for interior reference only and may not represent the exterior of the model being specified.

# DIMENSIONS



- 23/8" (60)

# STANDARD INSTALLATION



NOTE: 31/2" (89) finished returns will be visible and should be finished to match cabinetry Shaded line represents profile of unit.